## DIVISION CAMPUS UPDATES

# Division of Finance and Administration

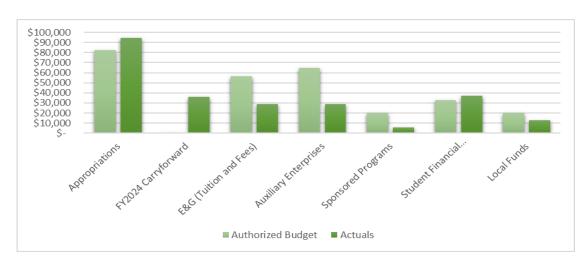
Gerald Ellsworth Hunter, PhD Vice President & Chief Financial Officer



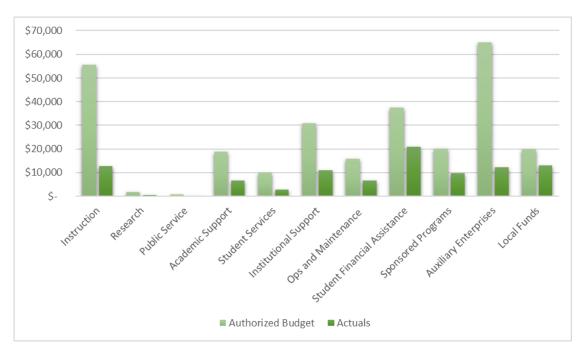


# FY 2025 - Condensed Summary of Revenues and Expenses Budget Report - All Funds (Cash Basis) As of September 30, 2024 (amounts in thousands)

	<u> </u>	<u><b>Authorized</b></u>		% of Budget	
Revenues		<u>Budget</u>	<u>Actuals</u>	Collected	Year-end Projection
Appropriations	\$	82,502	\$ 94,379	114%	\$ 94,379
FY2024 Carryforward		-	36,102	0%	36,102
E&G (Tuition and Fees)		56,393	28,610	51%	56,870
Auxiliary Enterprises		64,932	28,657	44%	64,932
Sponsored Programs		20,232	5,694	28%	20,232
Student Financial Assistance		32,443	37,210	115%	37,210
Local Funds		20,000	12,875	64%	20,000
Total Revenues	\$	276,503	\$ 243,527	88%	\$ 329,726

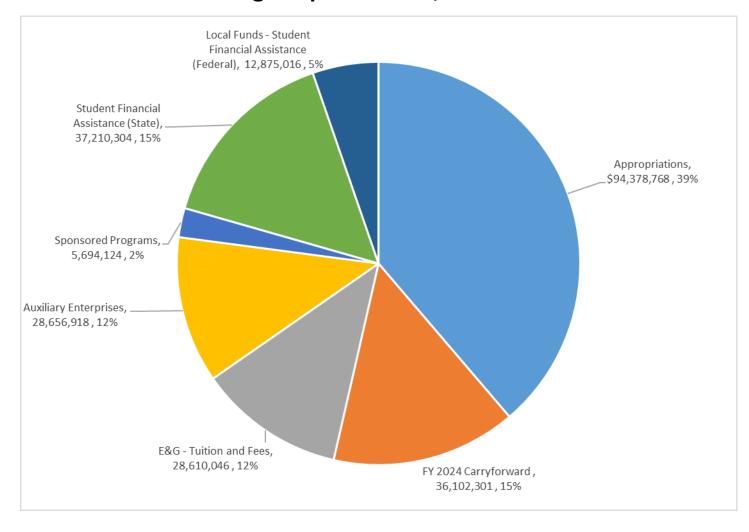


	 Authorized	<b>.</b>		% of Budget	
<u>Expenses</u>	<u>Budget</u>		<u>Actuals</u>	<u>Spent</u>	Year-end Projection
Instruction	\$ 55,711	\$	12,681	23%	\$ 55,711
Research	1,715		503	29%	1,715
Public Service	858		198	23%	858
Academic Support	18,813		6,701	36%	18,813
Student Services	9,905		2,823	29%	9,905
Institutional Support	30,889		11,036	36%	30,889
Ops and Maintenance	15,871		6,615	42%	15,871
Student Financial Assistance	37,576		21,001	56%	37,576
Sponsored Programs	20,232		9,728	48%	20,232
Auxiliary Enterprises	64,932		12,154	19%	64,932
Local Funds	20,000		12,910	65%	20,000
Total Expenses	\$ 276,503	\$	96,349	35%	\$ 276,503
Revenue Over Expenses	\$ -	\$	147,179	•	\$ 53,223



## **SOURCE OF FUNDS**

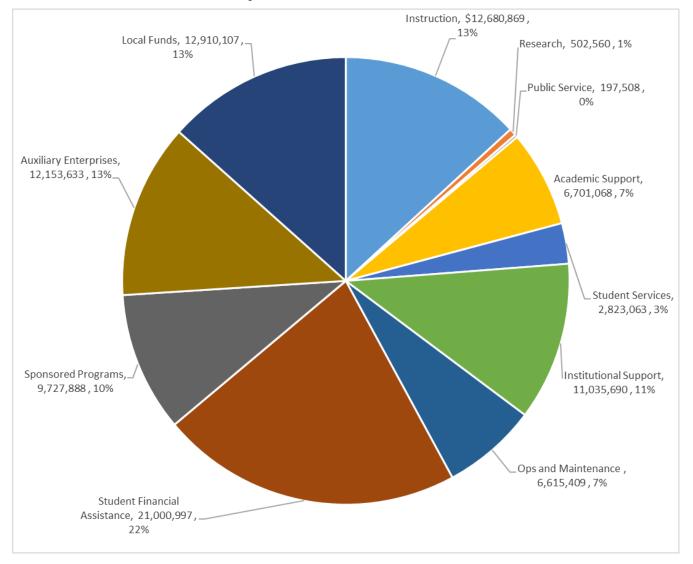
#### Actuals through September 30, 2024



Revenues	<u>Actuals</u>
Appropriations	\$ 94,378,768
FY 2024 Carryforward	36,102,301
E&G - Tuition and Fees	28,610,046
Auxiliary Enterprises	28,656,918
Sponsored Programs	5,694,124
Student Financial Assistance (State)	37,210,304
Local Funds - Student Financial Assistance (Federal)	 12,875,016
Total Revenues	\$ 243,527,477

## **USES OF FUNDS**

#### Actuals as of September 30, 2024



<u>Actuals</u>
\$ 12,680,869
502,560
197,508
6,701,068
2,823,063
11,035,690
6,615,409
21,000,997
9,727,888
12,153,633
12,910,107
\$ 96,348,792
\$

## **CAMPUS MASTER PLAN**





## REQUESTED CAPITAL PROJECTS

AGENCY RANKING	REQUEST TITLE	PROJECTED PROJECT COST
1	Construct Living Learning Center and Dining Facility	\$153,978,546
2	Construct Wellness, Health and Physical Education Center	\$157,941,926
3	Construct New Dining Facility/Replace Scott Dozier	\$84,332,814
4	Construct Residential Housing Phase II	\$84,322,472
5	Campus Security Upgrades	\$19,092,475

#### **In Progress Projects**

- Construct New Science Building
- Replace the Fine Arts Building
- Construct Physical Plant/Warehouse



#### **New Science Building**

- Design Architect: Work Program Architects + Smith-Group
- Construction Delivery Method:CMAR SB Ballard Construction
- Construction Cost: \$112 Million
- Four-level 131,231 square foot
- Completion: Fall 2027











#### **New Fine Arts Building**

Design Architect: Hanbury

■ Construction Cost: \$97 million

Construction Delivery Method:

Construction Manager At Risk

■ Completion: Fall 2028





#### **Replace Physical Plant Building**

Design Architect: RRMM Architects

■ Project Cost: \$30 million

Square Feet: 80,000

Construction Delivery Method:

**Design-bid-build** 





#### **Bozeman Building Renovations:**

- New Flooring
- Painting
- Ceilings and Lighting
- New Lobby with welcoming look for students, faculty and guest
- Classrooms reorganized with new finishes and furniture to support needs of the School of Education













#### **Brooks Library Renovations:**

- Improved Branding
- New Flooring
- Painting
- Ceilings and Lighting
- Business Center
- Game Room









#### **Robinson Tech Renovations:**

- Improved branding and wayfinding
- Painting
- Flooring
- Ceilings and Lighting

