

ESF / ESF Reporting / HEERF - 074754805 - Year One - Review

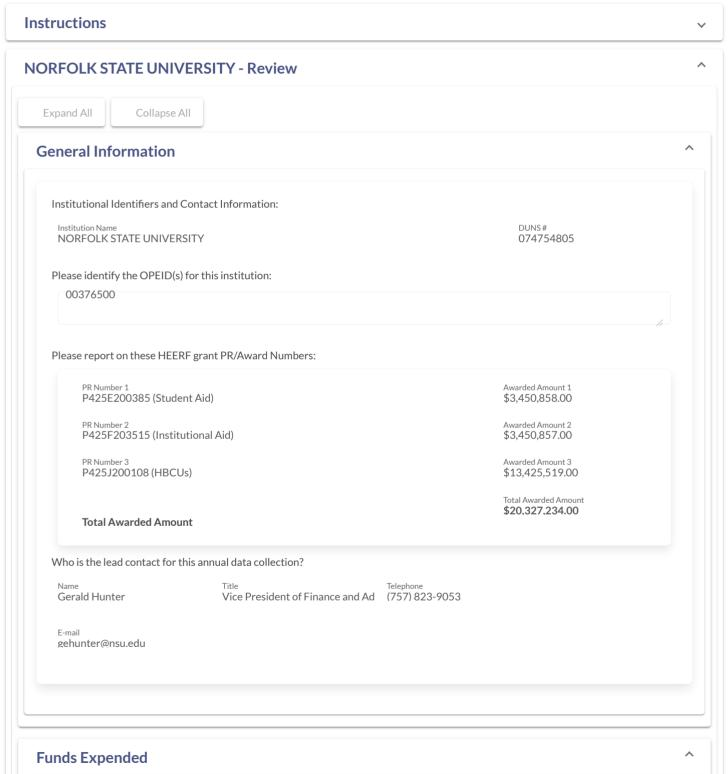
HEERF Fund

Submitted

Annual Report - Year One

Last Modified: kjagordon@nsu.edu - 5/9/2022, 10:03:17 AM

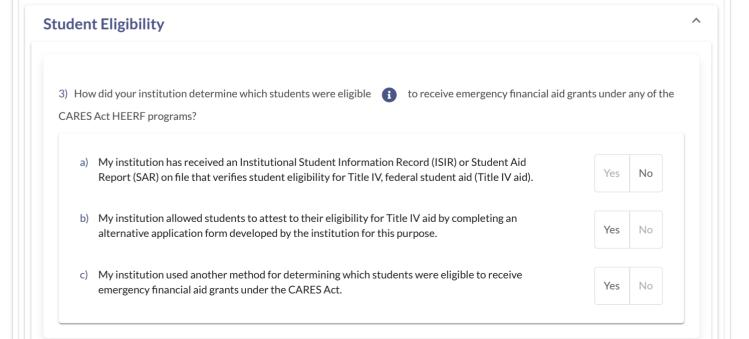
- 1 - 2 - 3 - 4 - 5 - 6 - 7 - 8 - 9 - 10 - 11 **Review**

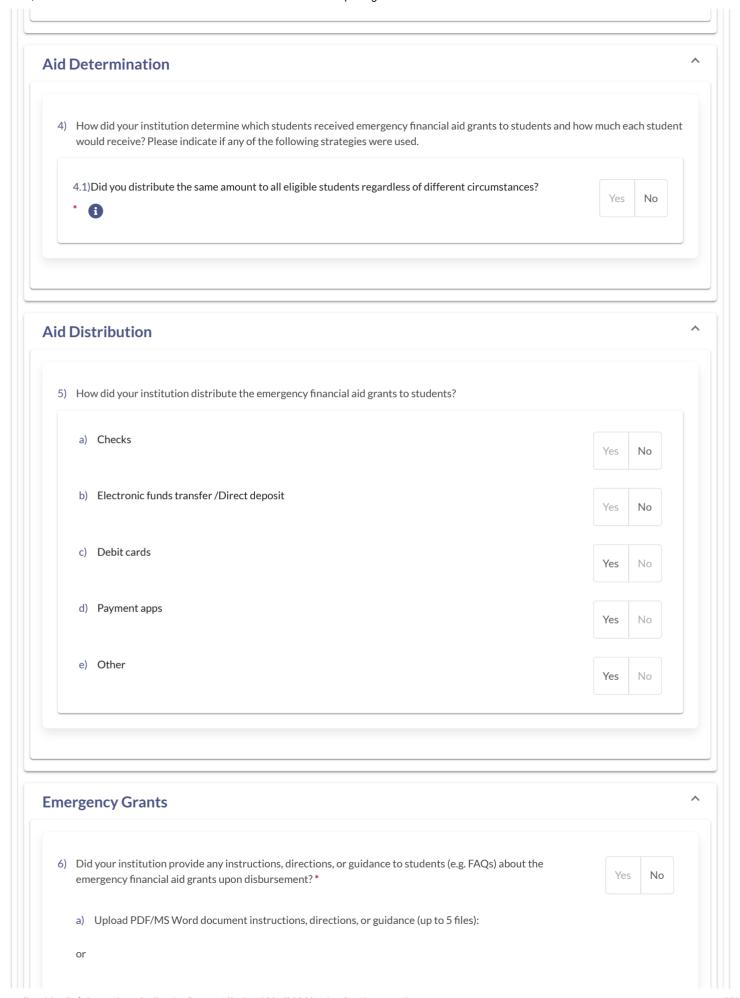


1) Did you expend all of your HEERF funds prior to the end of the reporting period, making this your final annual report?*



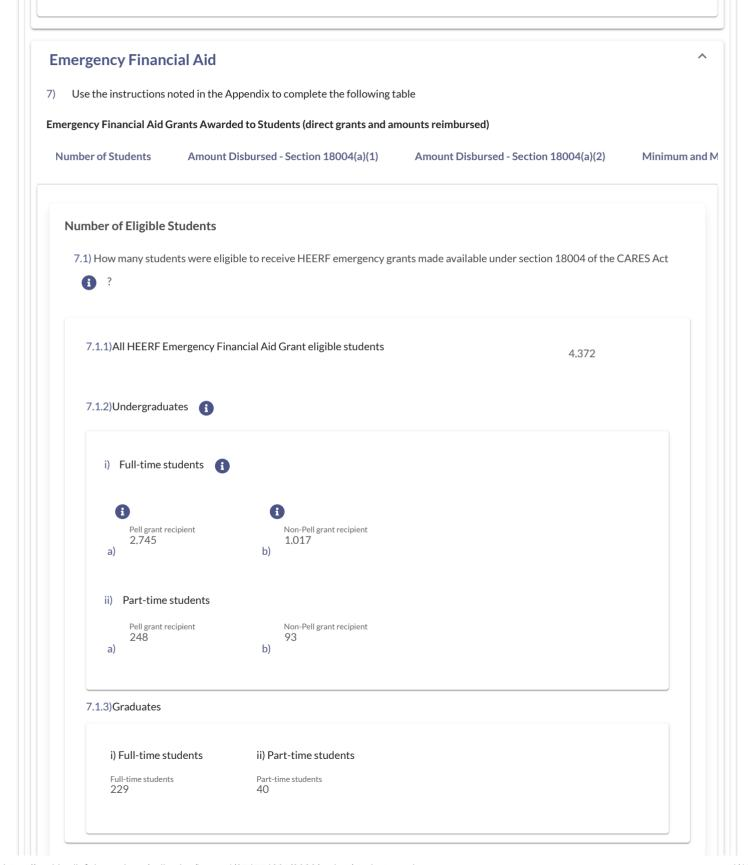
2) Reporting on institution websites: https://www.nsu.edu/coronavirus/information-and-updates/studel a) CARES HEERF quarterly reporting webpage URL: b) Student Portion Reporting: Provide all active website URLs posted by your campus, or by the institution on behalf of your campus(es), as required by the August 31 notice in the Federal Register (including any URLs that are still active that provide archived information). https://www.nsu.edu/getattachment/About/Administrative-Offices-Services/Communications-and-Marketing/Coronavirus/I https://www.nsu.edu/coronavirus/information-and-updates/students#CARESact c) Institutional Portion, (a)(2), and (a)(3) Reporting: Provide all active website URLs posted by your campus, or by institutions on behalf of your campus(es) as required by the quarterly Higher Education Emergency Relief Fund (HEERF) Data Collection Form (including any URLs that are still active that provide archived information).

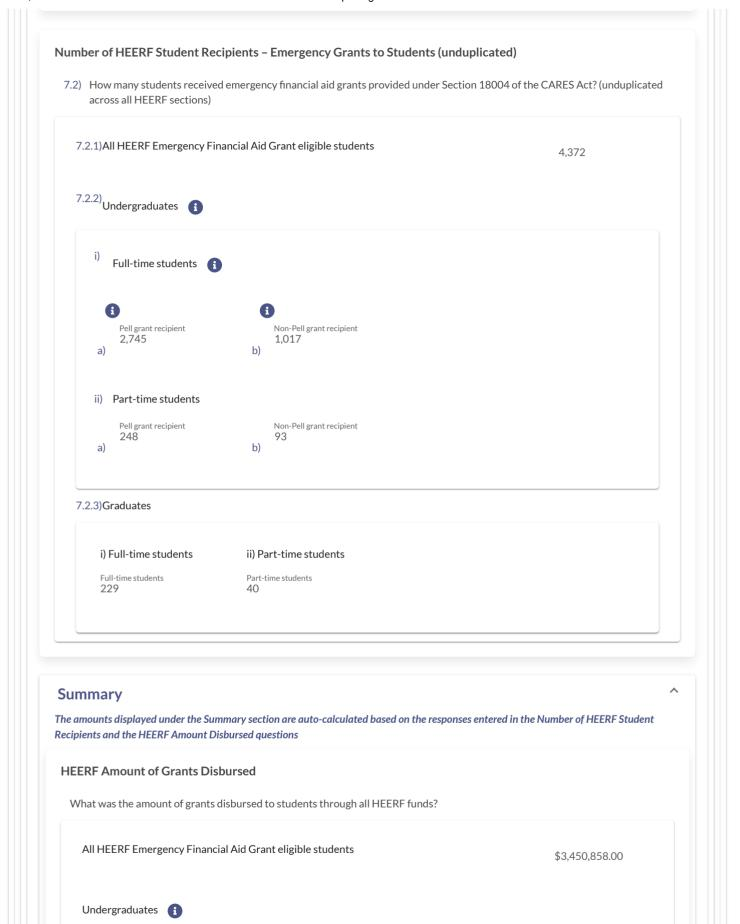


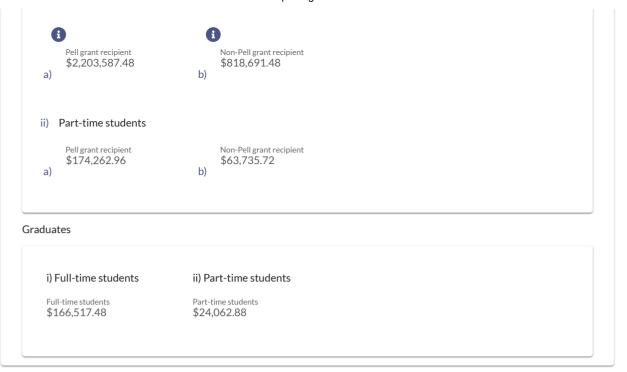


b) Provide any active URLs with instructions, directions, or guidance on how to use the grants:

http://www.nsu.edu/getattachment/About/Administrative-Offices-Services/Communications-and-Marketing/Coronavirus/Services/Communications-and-Marketing/Coronavirus/Services/Communications-and-Marketing/Coronavirus/Services/Communications-and-Marketing/Coronavirus/Services/Communications-and-Marketing/Coronavirus/Services/Serv

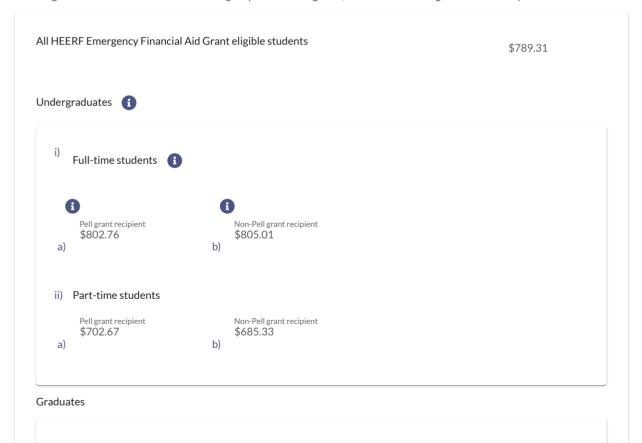








Among students who received HEERF emergency financial aid grants, what was the average award amount per student?



ii) Part-time students

Part-time students

\$601.57

i) Full-time students

Full-time students

\$727.15

Funds Expended Categories



8) Provide the total amount of HEERF funds expended on the categories provided.

Please note that the CARES Act prohibits the use of funding for the provision of pre-enrollment recruitment activities; endowments; or capital outlays associated with facilities related to athletics, sectarian instruction, or religious worship. In addition, please note that this template is meant to serve as a guide, and therefore IHEs are not required to categorize amounts in every category listed but only those that IHEs found applicable to their unique circumstances. Lastly, reported numbers should be consistent with previously published quarterly funding reports (the sum of quarterly reports should equal the value of the annual report).

 $^{8.1)}$ Providing additional emergency financial aid grants to students.



Amount in (a)(1) institutional d... \$3,450,858

Amount in (a)(2) dollars, if appli...

Amount in (a)(3) dollars, if appli...

8.2) Providing reimbursements for tuition, housing, room and board, or other fee refunds.

Amount in (a)(1) institutional d... \$3,450,857

Amount in (a)(2) dollars, if appli...

Amount in (a)(3) dollars, if appli...

.

8.3) Providing tuition discounts.

Amount in (a)(1) institutional d...

Not Applicable

Amount in (a)(2) dollars, if appli...

Amount in (a)(3) dollars, if appli...

\$

8.4) Covering the cost of providing additional technology hardware to students, such as laptops or tablets, or covering the added cost of technology fees.

Amount in (a)(1) institutional d...

Amount in (a)(2) dollars, if appli...

Amount in (a)(3) dollars, if appli... \$372,200

\$3/2

8.5) Providing or subsidizing the costs of high-speed internet to students or faculty to transition to an online environment.

Amount in (a)(1) institutional d...

Amount in (a)(2) dollars, if appli...

Amount in (a)(3) dollars, if appli...

\$

8.6) Subsidizing off-campus housing costs due to dormitory closures or decisions to limit housing to one student per room; subsidizing housing costs to reduce housing density; paying for hotels or other off-campus housing for students who need to be isolated; paying travel expenses for students who need to leave campus early due to coronavirus infections or campus interruptions.

Amount in (a)(1) institutional d...

Amount in (a)(2) dollars, if appli...

Amount in (a)(3) dollars, if appli...

\$

8.7) Subsidizing food service to reduce density in eating facilities, to provide pre-packaged meals, or to add hours to food service operations to accommodate social distancing.

Amount in (a)(1) institutional d... Amount in (a)(2) dollars, if appli... Amount in (a)(3) dollars, if appli... 8.8) Costs related to operating additional class sections to enable social distancing, such as those for hiring more instructors and increasing campus hours of operations. Amount in (a)(1) institutional d... Amount in (a)(2) dollars, if appli... 8.9) Campus safety and operations. Amount in (a)(3) dollars, if appli... Amount in (a)(2) dollars, if appli... Amount in (a)(1) institutional d... 8.10) Purchasing, leasing, or renting additional instructional equipment and supplies (such as laboratory equipment or computers) to reduce the number of students sharing equipment or supplies during a single class period and to provide time for disinfection between uses. Amount in (a)(3) dollars, if appli... Amount in (a)(2) dollars, if appli... Amount in (a)(1) institutional d... 8.11) Replacing lost revenue due to reduced enrollment. Amount in (a)(1) institutional d... Not Applicable 8.12) Replacing lost revenue from non-tuition sources (i.e., cancelled ancillary events; disruption of food service, dorms, childcare or other facilities; cancellation of use of campus venues by other organizations, lost parking revenue, etc.). Amount in (a)(3) dollars, if appli... Amount in (a)(1) institutional d... Amount in (a)(2) dollars, if appli... Not Applicable 8.13) Purchasing faculty and staff training in online instruction; or paying additional funds to staff who are providing training in addition to their regular job responsibilities. Amount in (a)(3) dollars, if appli... Amount in (a)(2) dollars, if appli... Amount in (a)(1) institutional d... 8.14) Purchasing, leasing, or renting additional equipment or software to enable distance learning, or upgrading campus wi-fi access or extending open networks to parking lots or public spaces, etc. Amount in (a)(2) dollars, if appli... \$ Amount in (a)(1) institutional d... 8.15) Other Uses of (a)(1) Institutional Portion funds. Amount in (a)(1) institutional d... Amount in (a)(2) dollars, if appl... Amount in (a)(3) dollars, if appl... Not Applicable Not Applicable

8.16) Other uses of (a)(2) or (a)(3) funds, if applicable.

0

Amount in (a)(1) institutional d... Not Applicable

Amount in (a)(2) dollars, if appli...

Amount in (a)(3) dollars, if appli...

8.17) Annual Expenditures for each Program

Amount in (a)(1) institutional d... \$6,901,715.00

Amount in (a)(2) dollars, if appli... \$0.00

Amount in (a)(3) dollars, if appli...

\$372,200.00

8.18) Total of Annual Expenditures

Total Expenditures \$7,273,915.00

Students Who Received Funds



- 9) Provide the number of students who ever received HEERF grant funds in the reporting period and their enrollment status at the end reporting period
 - a) How many students received emergency financial aid grants through any of the HEERF funds?

4.372

grants through any of the HEERF funds?

681

b) How many of the students who ever received HEERF Emergency Financial Aid Grants dropped out (withdrawal without a completion record or return to school since receiving funds)?

3,301

c) How many of the students who ever received HEERF Emergency Financial Aid Grants are still enrolled at your institution?

d) How many of the students who ever received HEERF Emergency Financial Aid Grants have completed their program of study at your institution? 619

e) Withdrawal rate for students who received HEERF Emergency Financial Aid Grants 15.58%

Full-Time Equivalent (FTE) Positions



10) Provide the number of full-time equivalent (FTE) positions as of the listed reporting dates.

(The number of FTE positions includes all staff regardless of whether the position is funded by Federal, State, local, or other funds—including instructional and non-instructional staff and contractors—and equals the sum of the number of full-time positions plus the full-time equivalent of the number of part-time positions.) Full-time equivalent (FTE) positions as Full-time equivalent (FTE) positions as Full-time equivalent (FTE) positions on of September 30, 2018 of September 30, 2019 of March 13, 2020 the last day of the reporting period 891 876 891 865 The grantee has uploaded 1 files in response to this question. Previous Cancel Submit Export Data **End Notes Burden Statement** 3 - 4 - 5 - 6 - 7 - 8 - 9 - 10 - 11 **Review** Website Policies | API Documentation | Glossary | About the Data | Grantee Help ED.gov